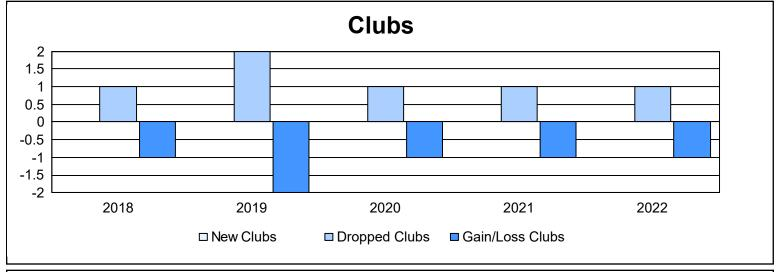
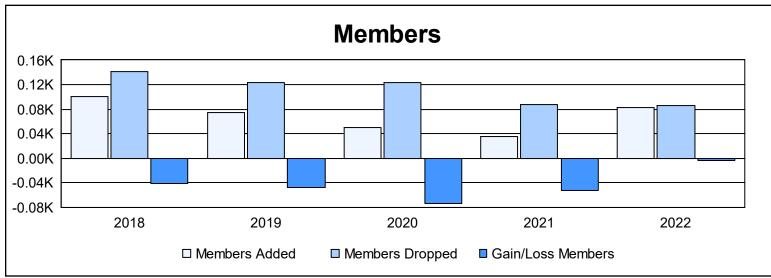
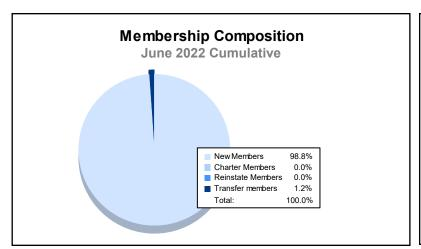
District 33 Y

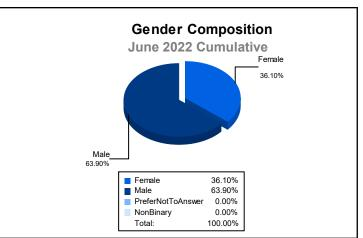
As of June 2022 Cumulative

Year	New Clubs	Dropped Clubs	Gain/ Loss Clubs	New Members	Charter Members	Reinstate Members	Transfer Members	Total Member Added	Total Members Dropped	Gain/ Loss Members
2017-2018	0	1	-1	93	2	3	3	101	142	-41
2018-2019	0	2	-2	63	2	8	2	75	123	-48
2019-2020	0	1	-1	48	0	2	0	50	123	-73
2020-2021	0	1	-1	31	0	3	1	35	87	-52
2021-2022	0	1	-1	81	0	0	1	82	86	-4
Average	0	1	-1	63	1	3	1	69	112	-44









MBR0065 Page 2 of 2 10/11/2022 7:46:34AM